Community Triage Center: Preliminary Baseline Data

November 9, 2017

suzanne.smith@augie.edu





INTERCEPT 0 COMMUNITY SERVICES

Intercept 0: Community Services

- Helpline
- Lutheran Social Services
- Southeastern Behavioral Health
- Carroll Institute
- Falls Community Health
- Avera and Sanford ERs



Helpline Calls

National Suicide Prevention Lifeline: 1,538 calls

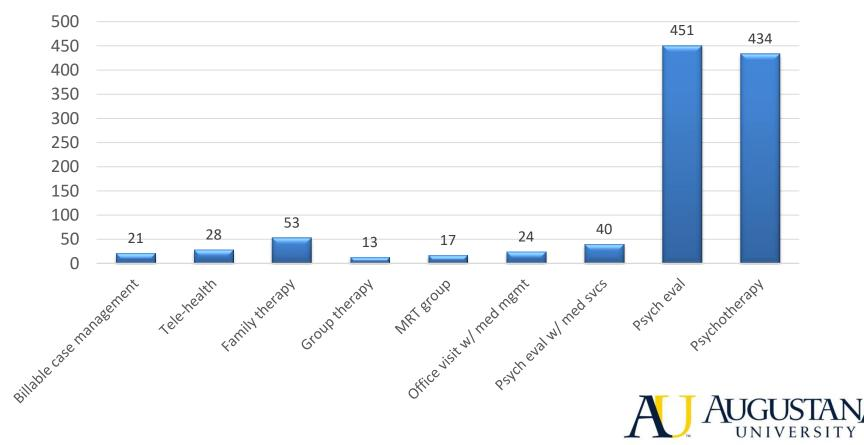
2016 Identified Needs for Mental Health & Addictions (Summary)		
Triage Services	756	
Substance Abuse	1,128	
Mental Health	537	
Other (counseling, support groups, etc.)	1,666	
Suicide Prevention	2,056	
Talklines/Warmlines	3,005	
Grand Total	9,148	



Lutheran Social Services (Counseling)

Total clients served: 667

Clients by Service



Southeastern Behavioral Health

Total clients served annually: about 5,000

Top referral sources:

- Department of Social Services
- Schools
- Family / self / friends
- Hospital / medical facilities
- Court / criminal justice
- Human Services Center



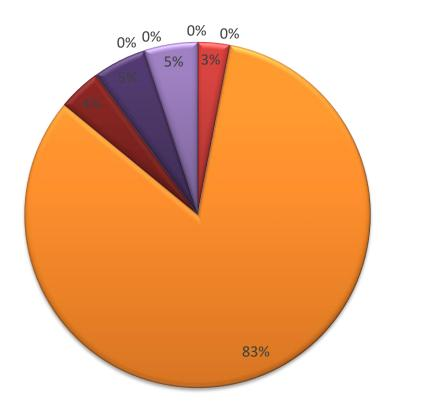
Carroll Institute

Clients served annually: 2,000



Carroll Institute: The Arch

Referral Sources, FY2017

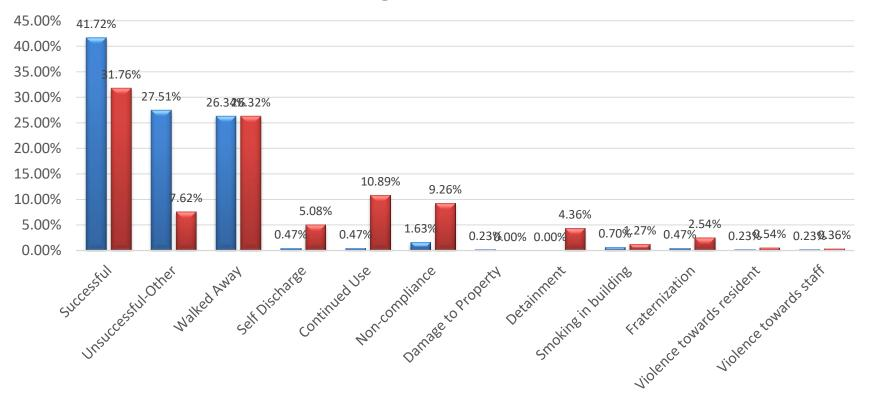






Carroll Institute: The Arch

Discharges, FY16 and FY17



¥ FY16 ¥ FY17



New Horizons

	2015	2016
Total Admissions	145	63
Average Length of Stay	11.3 9	
Average Daily Census	6.9	2.4



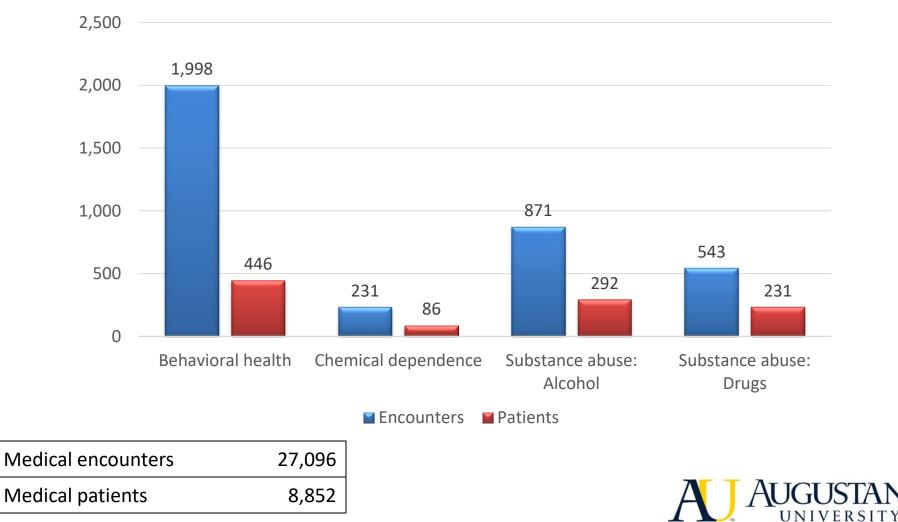
New Horizons

	2015	2016
To Inpatient	51	13
To Slip Slot	27	16
To Outpatient	45	16
IVC Dropped	6	1
Terminated	20	20
Total Discharges	149	66



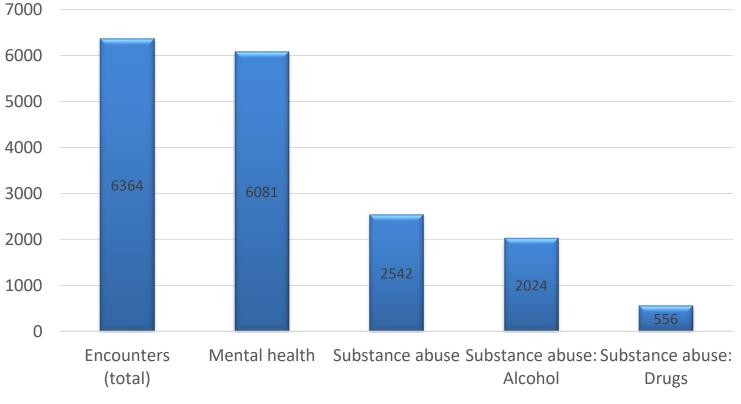
Falls Community Health

Encounters and Patients



Hospital ERs

ER Encounters (2016)

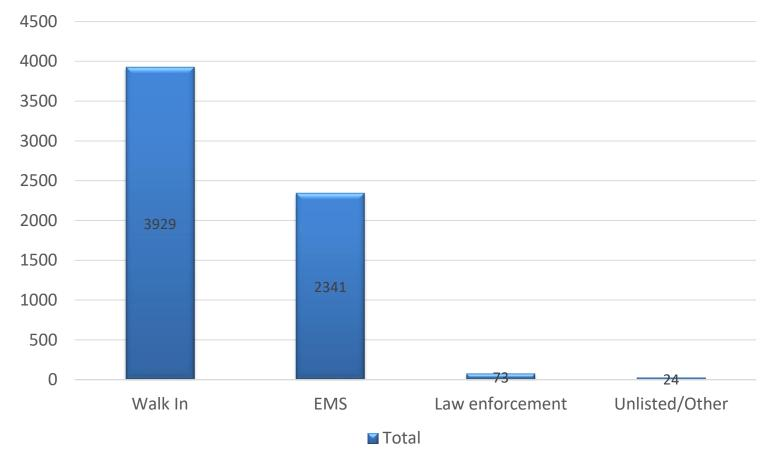


🖬 Total



Arrival to ER

Means of Arrival (2016)





Length of ER Stay

Average stay: 190 minutes (3.2 hours)

Total ER time: 1,197,973 minutes

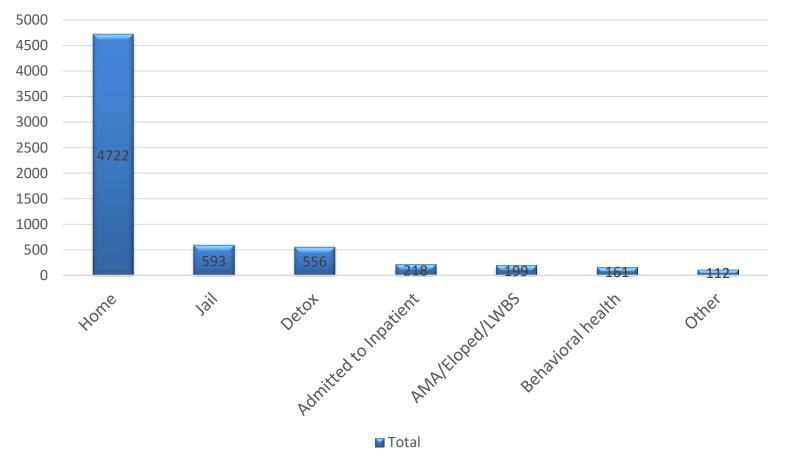
832 days

2.28 beds per day



Disposition after ER

Disposition (2016)





Intercept 0: Summary

Organization	Behavioral Health Clients Served (2016)
Helpline	> 9,000 calls statewide
Falls Community Health	500 to 1,000 behavioral health patients
Lutheran Social Services	667 counseling clients
Carroll Institute	2,000 clients
Southeastern Behavioral Health	5,000 clients
Hospital ERs	6,589 behavioral health encounters
Adults with SMI (est. 5% MSA)	9,156
Adults with SUD (est. 15% MSA)	27,468





INTERCEPT 1 LAW ENFORCEMENT

Intercept 1: Law Enforcement

- Calls for Service
- Mobile Crisis Team
- Arrests and Charges
- Detox and Sobering Center



Calls for Service

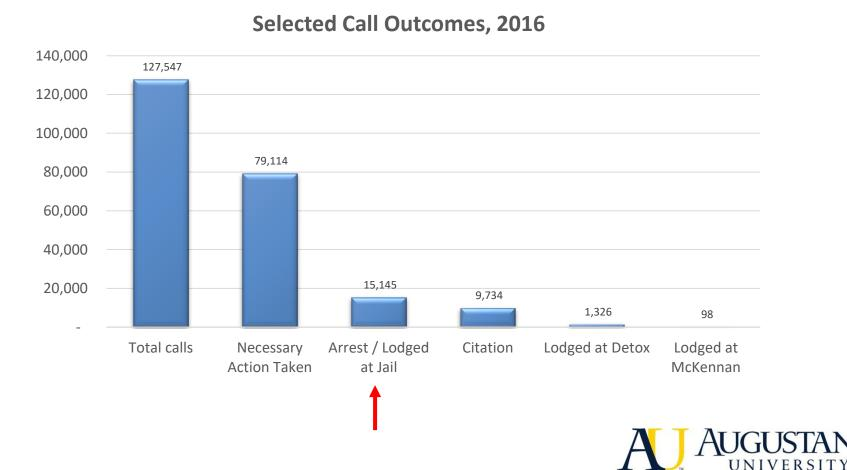
Total calls in 2016: 127,547

Incident Type	Calls	% of All Calls
Disorderly Subjects	12,462	9.77
Accident	8,988	7.05
Larceny	4,594	3.60
Family Dispute	4,416	3.46
24/7 Violation	4,048	3.17
Check Wellbeing	3,946	3.09
Narcotics Violation	3,738	2.93
Intoxicated Subject	2,769	2.17
Prisoner Transport	2,611	2.05
Vandalism	2,537	1.99
Abandoned Vehicles	2,466	1.93
Assault	2,419	1.90



Calls for Service

Most calls are resolved on scene.



Mobile Crisis Team

In 2016, MCT's diversion rate was 94.7%.

Calls Received	572	
Calls Declined	85	
Calls Taken	487	
Remained Home	417	85.6%
Voluntary Admission to		
Avera Behavioral Health	30	6.2%
Detox / Other Placement	14	2.9%
Involuntary Hold	26	5.3%



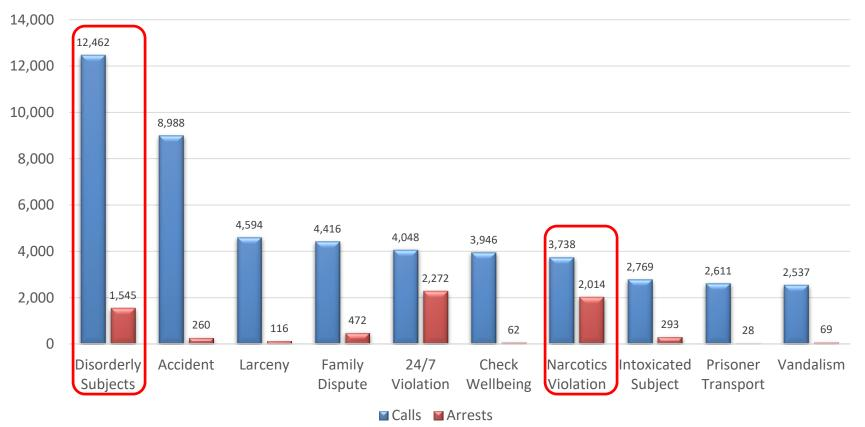
Which calls result in arrest?

	Calls	% of Incident	% of All Calls
	Resulting	Type Resulting	Resulting in
Incident Type	in Arrest	in Arrest	Arrest
24/7 Violation	2,272	56.13%	15.00%
Narcotics Violation	2,014	53.88%	13.30%
Disorderly Subjects	1,545	12.40%	10.20%
Warrant Service	1,352	59.09%	8.93%
Assault	922	38.11%	6.09%
Shoplifting	848	44.40%	5.60%
DWI	842	61.59%	5.56%
Runaway	517	31.51%	3.41%
Family Dispute	472	10.69%	3.12%
Non Hazardous Moving Violations	371	36.92%	2.45%
Traffic	337	47.13%	2.23%
Intoxicated Subject	293	10.58%	1.93%



Which calls result in arrest?

Calls and Arrests by Call Type, 2016

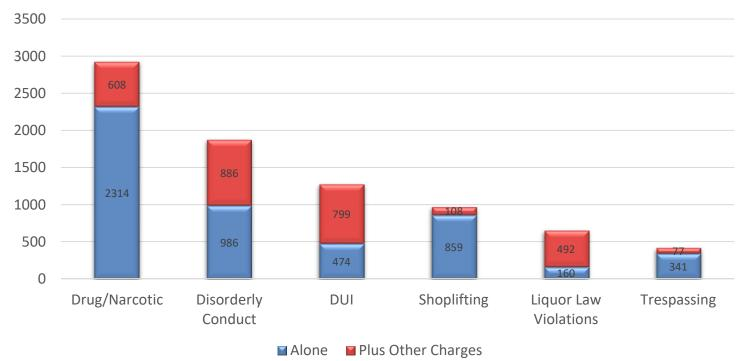




Arrests and Charges

Total arrests in 2016: 11,993

SFPD and Sheriff's Office Arrests, 2016 (Selected Charges)



AUGUSTANA UNIVERSITY

Detox

Clients:241 (165 IVCs)Bed days:1,552Average daily census:4.25



Sobering Center

Total bookings:2,621Bookings per day:7.18Average length of stay:9.7 hours



Intercept 1: Summary

Organization	Instances (2016)
Calls for service	127,547 calls
Necessary action taken	79,114 calls
Arrests	15,145 calls
MCT calls	572 calls
Detox	241 clients
Sobering Center	2,621 bookings





INTERCEPTS 2 AND 3 INITIAL DETENTION AND JAIL

Intercepts 2 and 3: Jail

- Bookings
- Mental health and substance abuse







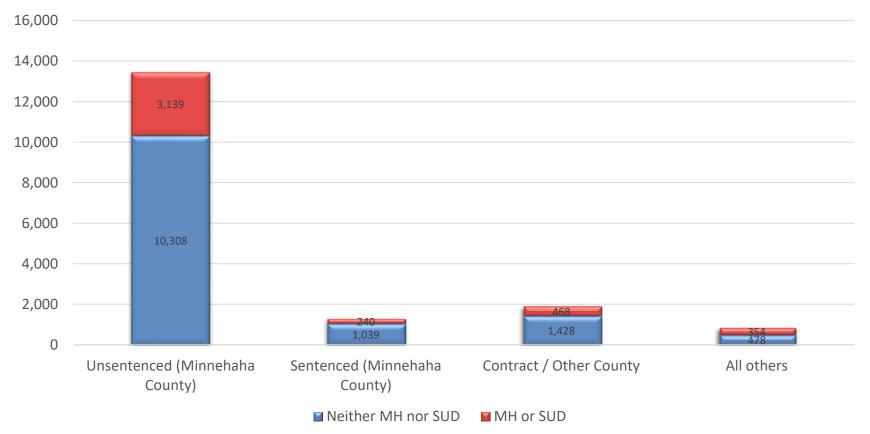
Bookings

	Bookings	% of all bookings
MH or SUD	4,201	24.1%
SUD alone	1,942	11.1%
MH alone	1,465	8.4%
Co-occurring	794	4.5%
Neither MH nor SUD	13,256	75.9%
All bookings	17,454	



Bookings

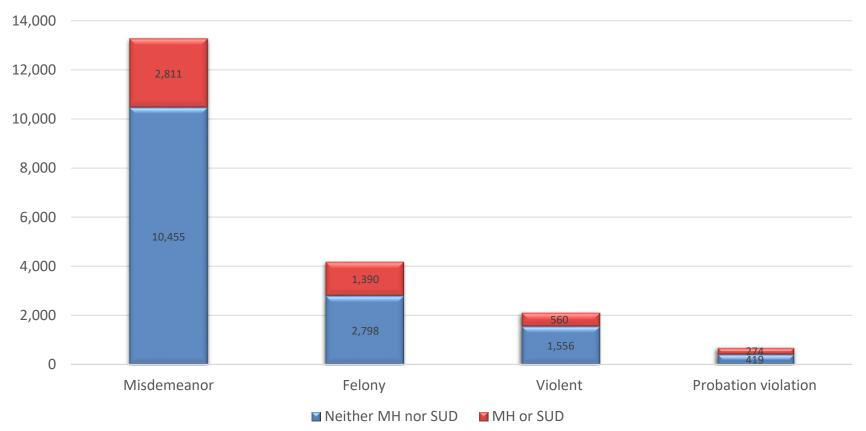
Bookings by Legal Status





Bookings

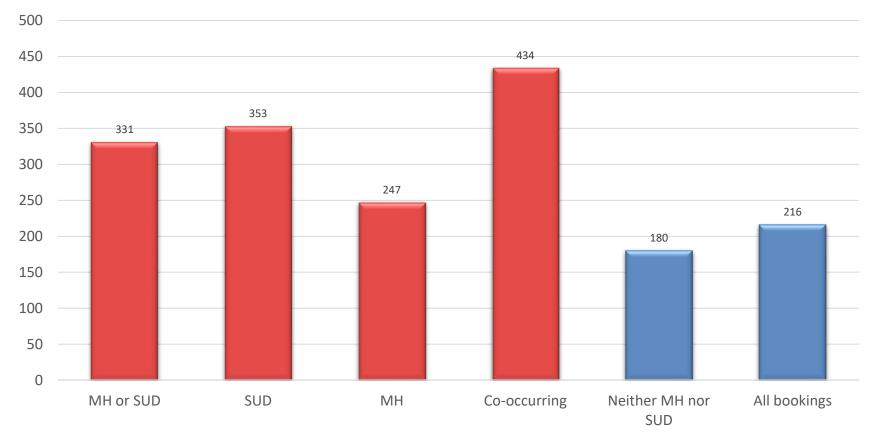
Selected Characteristics





Length of Stay

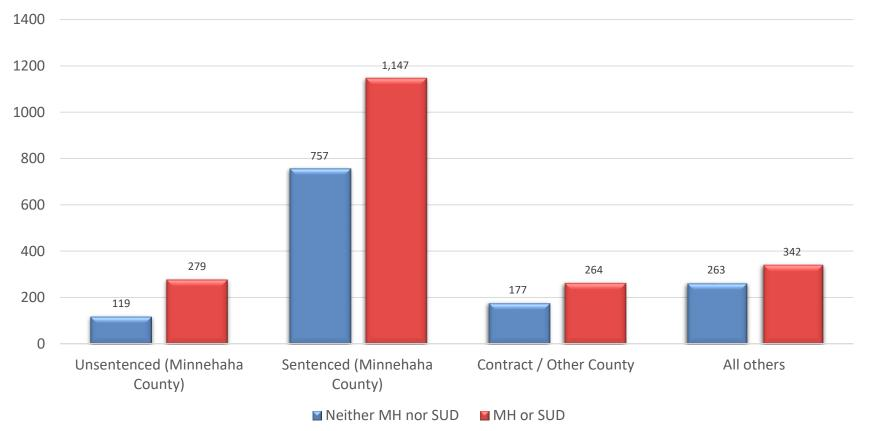
Average Length of Stay (hours)





Length of Stay

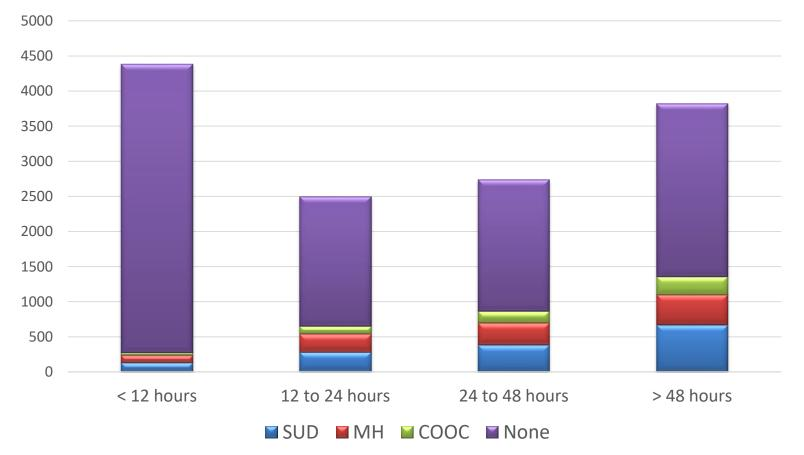
Average Length of Stay by Legal Status





Length of Stay and Self-Reported MH/SUD

Positive Report by Length of Stay





Intercepts 2 and 3: Jail

- Next steps:
 - Improve data quality with universal mental health screening at intake
 - Data matching to identify at booking people known to community-based behavioral health providers
 - Criminogenic risk assessment tool



SUPER UTILIZERS

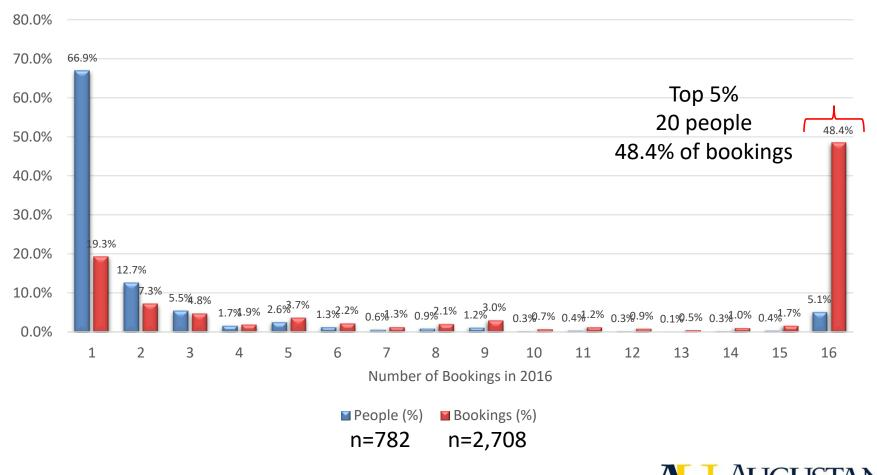


Super Utilizers (All Bookings)



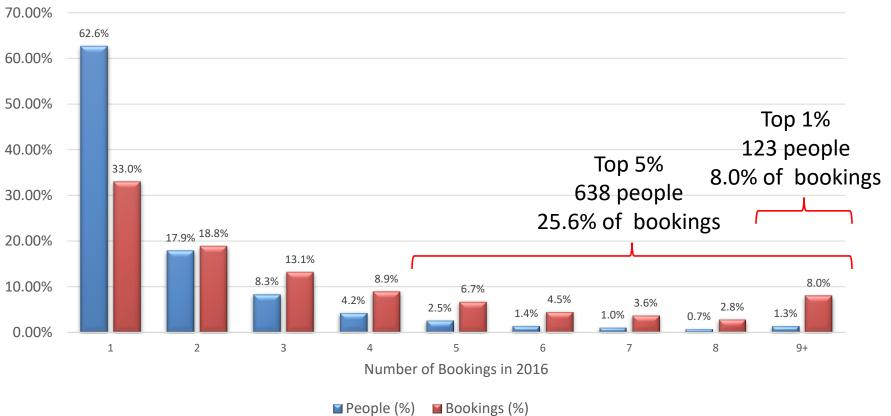


Super Utilizers (Detox and Sobering Center)



UNIVERSITY

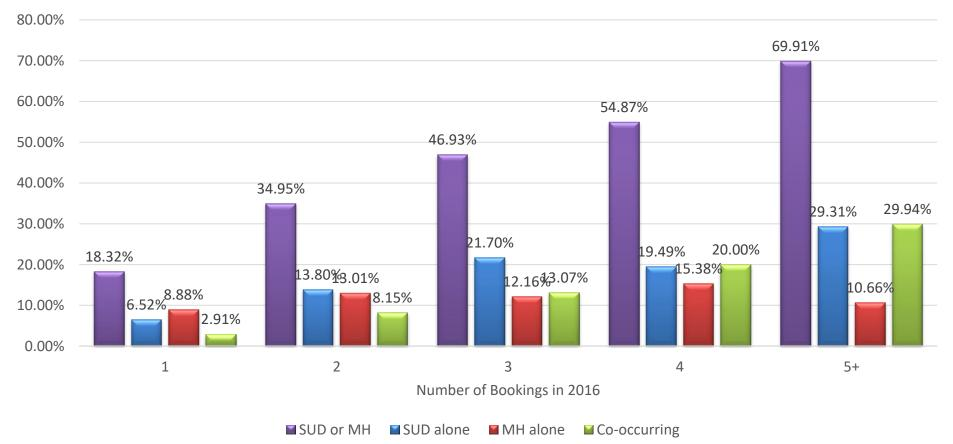
Super Utilizers (Jail Bookings)



n=9,203 n=17,461

UNIVERSITY

Self-reported SUD and MH Disorders by Number of Bookings





Compared to those who don't report problems, people who self-report behavioral health problems are:

- 2.14 times as likely to have multiple bookings
- 5.74 times as likely to have 5+ bookings

n=9,20	3
--------	---

	Multiple (2+) bookings RR	RR 95% conf. interval		5+ bookings RR	RR 95% conf. interval
SUD or MH	2.14	2.03 to 2.25	SUD or MH	5.74	4.88 to 6.76
SUD	1.87	1.77 to 1.97	SUD	3.28	2.80 to 3.84
МН	1.26	1.17 to 1.36	MH	1.04	0.82 to 1.33
COOC	2.18	2.07 to 2.30	COOC	5.43	4.68 to 6.31



Takeaway

• Behavioral health problems contribute to cycling through the criminal justice system.





COSTS AND CAPACITY

Super Utilizers: Jail

Top 1% and self-reported behavioral health problems

- 106 people with 5+ bookings in 2016
- 71 total days in jail per person, on average
- 7,510 bed days annually
- 21 beds per day
- \$713,427 annually



Super Utilizers: Jail

Top 5% *and* self-reported behavioral health problems

- 446 people with 5+ bookings in 2016
- 62 total days in jail per person, on average
- 27,710 bed days annually
- 76 beds per day
- \$2,632,518 annually



Cost of Care: Avera and Sanford ERs

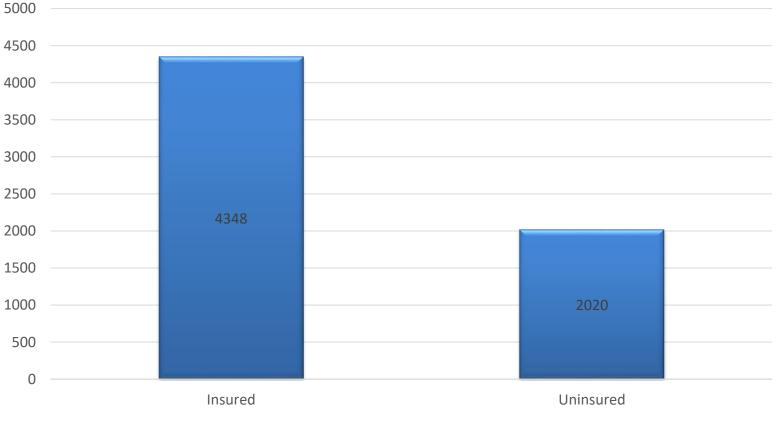
• Total charges: \$40,037,269

• Average charges per encounter: \$6,076



Insurance: Avera and Sanford ERs

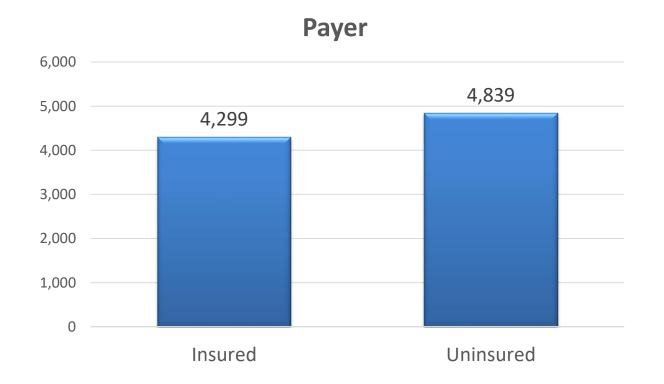
Insurance Rate for ER Encounters, 2016



🖬 Total



Insurance: Falls Community Health





Estimated Cost Summary

Organization	Behavioral Health Cost Estimate (2016)
Jail (super users)	\$700,000 to \$2.6 million
Hospital ER (total)	\$40 million
Uninsured (est.)	\$9.7 million
Medicaid (est.)	\$6.1 million



Estimated Potential Demand Observed length of stay

Source	Annual Admissions	Daily Admissions	Length of Stay (hours)	Daily Beds Occupied
Detox	241	0.66	155	4.3
Sobering Center	2,621	7.2	9.7	3
Pre-arrest triage	2,656	7.3	279	84.6
Redirected from hospital	636	1.7	3	0.2
Total	6,154	16.86		92.1



Estimated Potential Demand

72 hour maximum

Source	Annual Admissions	Daily Admissions	Length of Stay (hours)	Daily Beds Occupied
Detox	241	0.66	72	2
Sobering Center	2,621	7.2	9.7	3
Pre-arrest triage	2,656	7.3	72	21.8
Redirected from hospital	636	1.7	3	0.2
Total	6,154	16.86		27



Estimated Potential Demand

Conservative Pilot

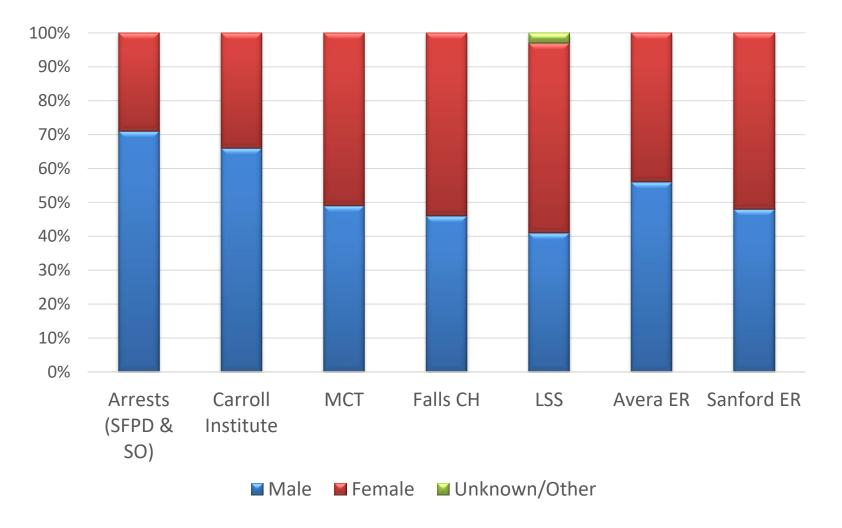
Source	Annual Admissions	Daily Admissions	Length of Stay (hours)	Daily Beds Occupied
Detox	241	0.66	155	4.3
Sobering Center	2,621	7.2	9.7	3
Pre-arrest triage	266	0.73	12	0.37
Redirected from hospital	636	1.7	3	0.2
Total	3,764	10.29		7.87



DEMOGRAPHICS

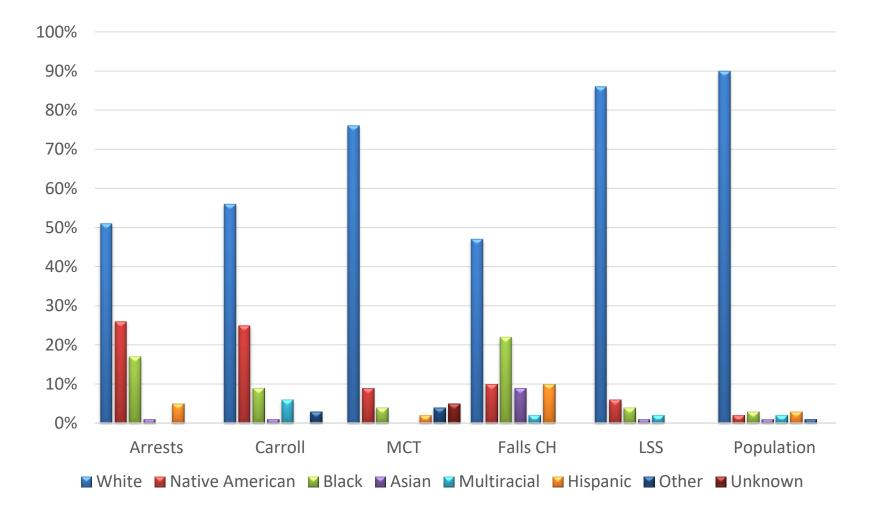


Gender





Race





Language

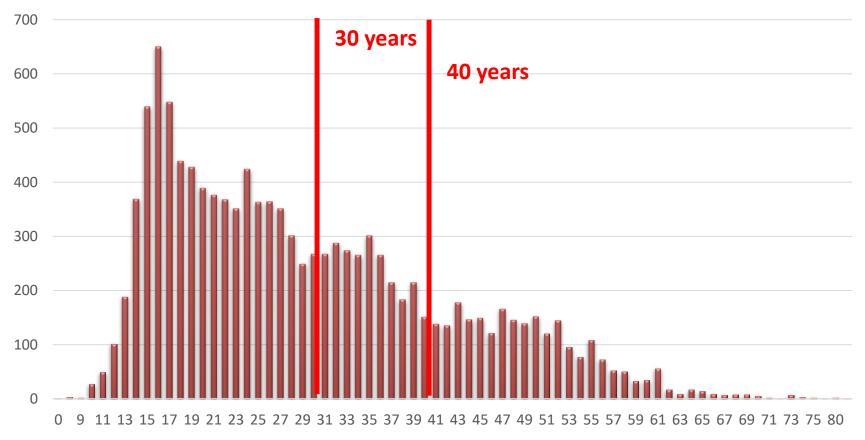
Falls Community Health clients best served in another language:

23%



Arrests by Age

Arrests by Age, 2016 (SFPD & SO)







POLICY QUESTIONS

Policy Questions

- Goal
 - Shift burden from CJ / ED, or
 - Engage underserved groups?
- Target population
 - Super utilizers, or
 - Unreached, new clients?
- Point of intervention
- Services



suzanne.smith@augie.edu

